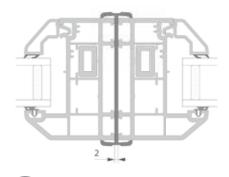


DECEUNINCK

IN-LINE COUPLERS

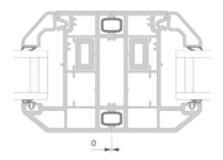
Slimline Couplings

for short span applications with low wind load requirements



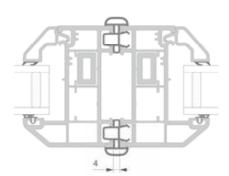


- · overlap frame-to-frame coupling
- · neat internal finish with sub-cills





- · fully concealed coupling
- · flush frame finish

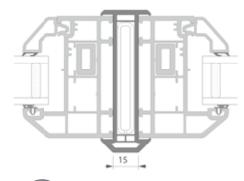




- · overlap frame-to-frame coupling
- · clip-fit location

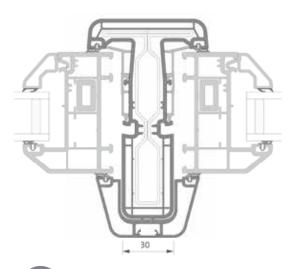
Reinforced Couplings

for longer span applications with higher wind load requirements





- · compact coupling for medium loads
- · feature overlap face





- · heavy-duty structural coupler
- $\boldsymbol{\cdot}$ generous expansion/contraction allowance
- · optional aluminium capping profile

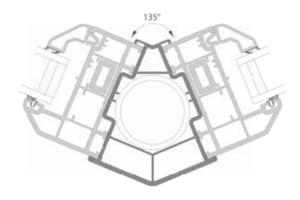
DECEUNINCK

BAY/BOW COUPLERS



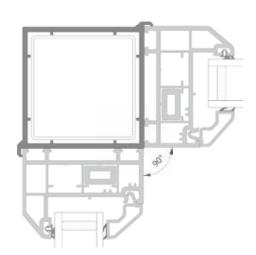
Bay Windows

fixed angle



Bay Post

- minimum sightlines
- · aluminium reinforcing available



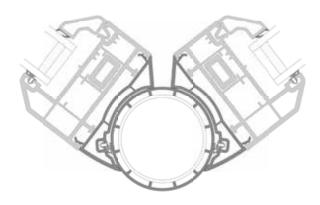
90° Square Corner Post



- minimum sightlines
- · aluminium and galvanised steel reinforcing available

Bay Windows

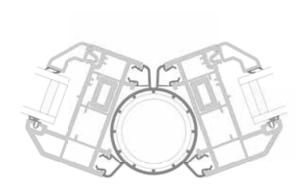
variable angle



Bay Pole and Adaptor



- standard bay pole with adaptor
- · angles from 90° 270°
- · aluminium reinforcing available



- · angles from 138° to 222°

 - · aluminium reinforcing available

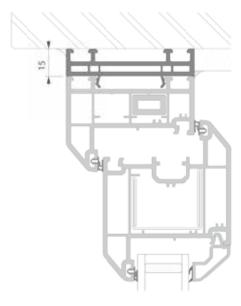
Slimline Bay Pole and Adaptor

· only available in white due to foiling restrictions

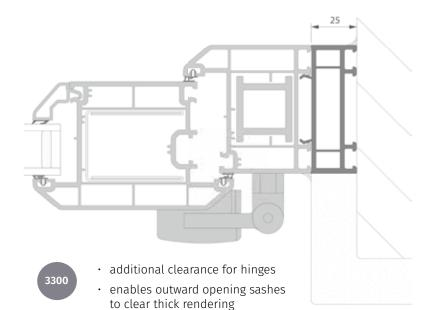


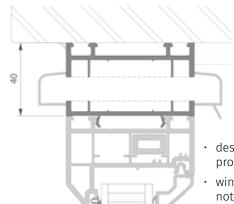
DECEUNINCK

FRAME ADD-ONS



provides additional clearance whilst limiting sightlines to a minimum





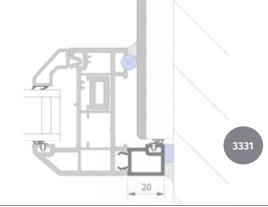
3301

- designed to accommodate proprietary trickle ventilators
- window frame integrity not compromised





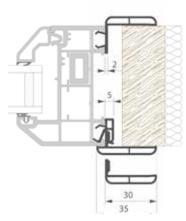
- · concealing conservatory down pipe
- · reduce oversized apertures



- \cdot to provide clearance for existing plaster or tiling
- · rebate leg/drip for stone cill
- gasket groove to accept weatherseal 3299

DECEUNINCKANCILLARIES

deceuninck

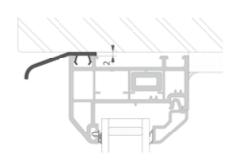




Architraves

3344 architrave (30mm) 1-piece 3341 adaptor 3342 (30mm) or 3343 (35mm) 2-piece architraves

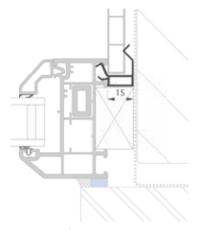
- · can be fitted internally or externally
- · corner insert available for tidy mitre joint





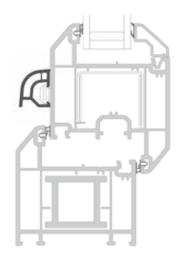
Head Drip

· clip-on head drip



Reveal Liners

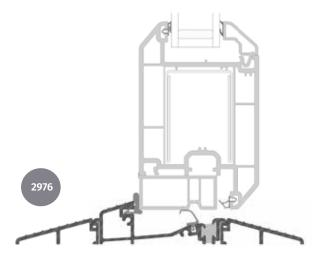
- 3340
- · trim for reveal lining
- · ideal for sash box refurbishment
- · designed to take 10mm infill/liner

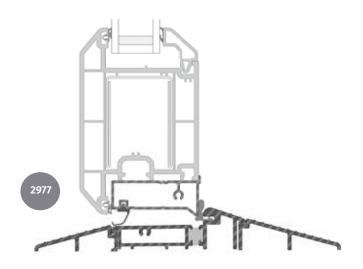




Drip Rail

- · clip-on weather bars
- · push-fit end caps
- standard item for inward opening products



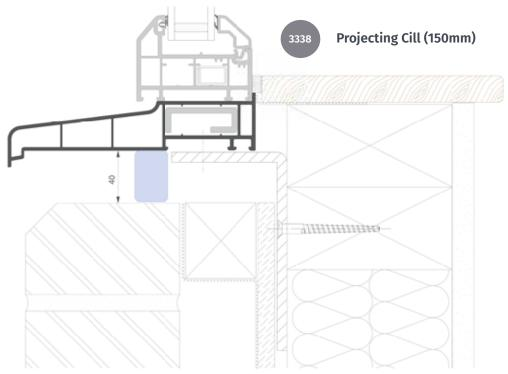


Low Threshold

- improved access for front and rear entrance doors
- Approved Document M compliant

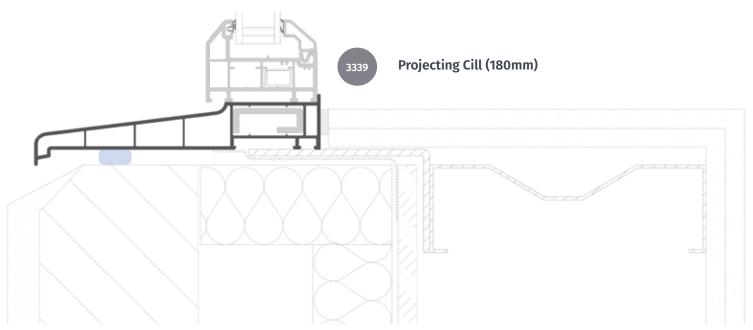


DECEUNINCKCILLS



Timber frame construction Tremco Illbruck sealing concept

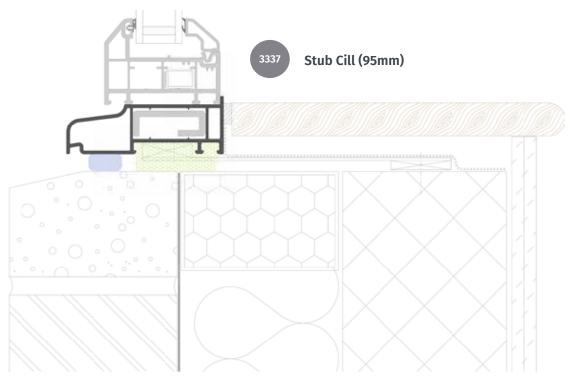
- three cill sizes 95mm, 150mm, 180mm
- TCI and steel reinforcement options
- · dedicated end caps and joiners



Block metsec construction Tremco Illbruck sealing concept

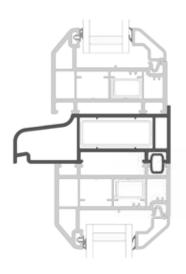
DECEUNINCKCILLS





Stone cill / brick-block construction Tremco Illbruck sealing concept

- three cill sizes 95mm, 150mm, 180mm
- TCI and steel reinforcement options
- · dedicated end caps and joiners





3337 Stub Cill 3312 Concealed Coupler

· horizontal coupling/drip detail